

Monthly report - April 2023

Key figures

NUMFT Fund symbol:

Fund type: Multi-Asset Global Flexible Fund Inception date:

1.890.825,82 EUR

Net asset value (NAV):

23.04.2014

Return overview 1 year 3 years 5 years Nav return -7,48% 4,34% -3,19%

Note: Past returns are not guarantee for future returns. Subscription and redemption fees reduce

Summary risk indicator



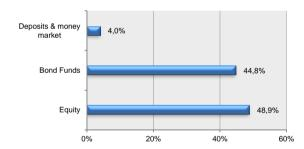
- The summary risk indicator is a guide to the level of risk of this product compared to other products. It shows how likely it is that the product will lose money because of movements in the markets or because we are not able to pay you.
- We have classified this product as 3 out of 7, which is a medium-low risk class. This rates the potential losses from future performance at a medium-low level, and poor market conditions are unlikely to impact the capacity to pay you.
- The risk category shown is not guaranteed and may change over time. The lowest category does not mean risk free.
- Particular risks not adequately captured by the summary risk indicator include:
- Liquidity Risk lower liquidity means there are insufficient buyers or sellers to allow the Fund to sell or buy investments readily. Liquidity risk also depends on the relative size of the redemption requests made by the investors in the Fund.
- Credit risk the issuer of a financial asset held within the Fund may not pay income or repay capital to the Fund when due.
- This product does not include any protection from future market performance so you could loose some or all of your investment.
- The investments underlying this financial product do not take into account the EU criteria for environmentally sustainable economic activities.

Basic chart over 36 months

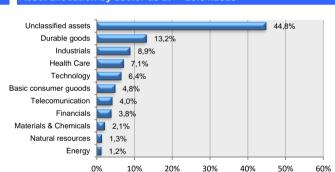


Top 10 holdings as at 28.04.2023		
Issuer	Code	Share in %
DB X-TRACKERS II - GLOBALINFLATION-LIN	XGIN GY	12,67
ISHARES 20+ YEAR TREASURY BO	TLT US	9,74
ABF PAN ASIA BOND INDEX FUND	2821 HK	8,42
ISHARES UK GILTS 0-5YR	IGLS LN	8,32
ISHARES 3-7 YEAR TREASURY BO	IEI US	5,69
STELLANTIS NV	STLAP FP	4,14
T - 2 D.O.O.	TDV05	4,04
GUNGHO ONLINE ENTERTAINMENT INC	3765 JP	2,77
DB INSURANCE CO LTD	005830 KS	2,42
YOUNGONE HOLDINGS CO LTD	009970 KS	2,33

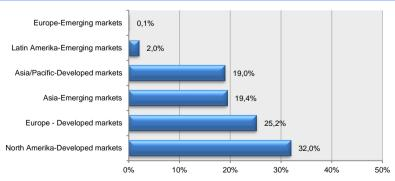
Asset allocation as at 28.04.2023



Asset allocation by sector as at 28.04.2023



Asset allocation by countries as at 28.04.2023



PRIMORSKI SKLADI, d.o.o., KOPER Date: 15.05.2023 Management