

Monthly report - May 2018

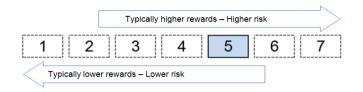
Key figures

PSKMI Fund symbol:

Equtiy Global Advanced Markets Fund type: Inception date: 21.12.2005

Net asset value (NAV): 33.225.744,31 EUR

Risk and reward profile



The risk indicator was calculated incorporating simulated historical data and may not be a reliable indication of the future risk profile of the Fund. The risk category shown is not guaranteed and may change over time. The lowest category does not mean risk free.

The Fund is rated five due to the nature of its investments which include the risks listed below. These factors may impact the value of the Fund's investments or expose the Fund to losses.

The value of equities and equity-related securities can be affected by daily stock market movements. Other influential factors include political, economic news, company earnings and significant corporate events.

Particular risks not adequately captured by the risk indicator include:

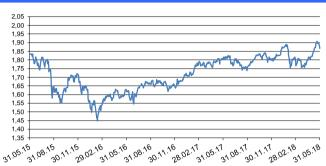
Liquidity Risk - lower liquidity means there are insufficient buyers or sellers to allow the Fund to sell or buy investments readily.

Credit risk - the issuer of a financial asset held within the Fund may not pay income or repay capital to the Fund when due.

Return overview 1 year 3 years 5 years 3,58% Nav return -0.67% 27.43%

Note: Past returns are not guarantee for future returns. Subscription and redemption fees reduce the total return on investment.

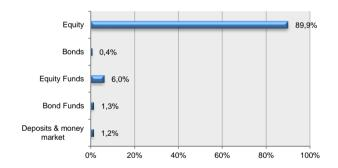
Basic chart over 36 months



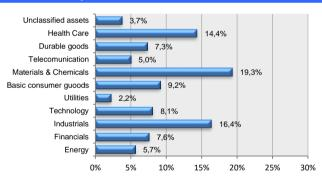
Top 10 holdings as at 31.05.2018		
CINKARNA CELJE	CICG	8,33
KRKA NOVO MESTO	KRKG	5,68
SAVA-RE D.D.	POSR	4,71
HENKEL AG AND CO KGAA	HEN3 GY	3,82
VINCI GROUPE	DG FP	3,63
TELEKOM SLOVENIJE D.D.	TLSG	3,58
ALTABA INC	AABA US	3,57
AIR LIQUIDE	AI FP	3,24
INTEL CORP.	INTC US	2,49
LANXESS AG	LXS GY	2,44

Asset allocation as at 31.05.2018

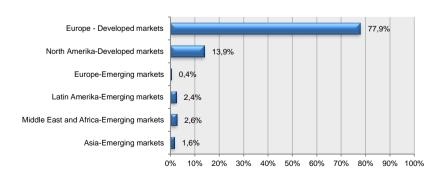
Date: 15.06.2018



Asset allocation by sector as at 31.05.2018



Asset allocation by region - markets as at 31.05.2018



PRIMORSKI SKLADI, d.o.o., KOPER Management