Umbrella fund PSP

PSP MODRA LINIJA – Equity fund advanced markets



Monthly report - June 2018

Key figures	
Fund symbol:	PSKML
Fund type:	Equtiy Global Advanced Markets
Inception date:	21.12.2005
Net asset value (NAV):	33.776.040,35 EUR
Risk and reward profile	



The risk indicator was calculated incorporating simulated historical data and may not be a reliable indication of the future risk profile of the Fund. The risk category shown is not guaranteed and may change over time. The lowest category does not mean risk free.

The Fund is rated five due to the nature of its investments which include the risks listed below. These factors may impact the value of the Fund's investments or expose the Fund to losses.

The value of equities and equity-related securities can be affected by daily stock market movements. Other influential factors include political, economic news, company earnings and significant corporate events.

Particular risks not adequately captured by the risk indicator include:

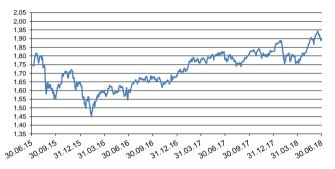
Liquidity Risk – lower liquidity means there are insufficient buyers or sellers to allow the Fund to sell or buy investments readily.

Credit risk – the issuer of a financial asset held within the Fund may not pay income or repay capital to the Fund when due.

Return overview					
	1 year	3 years	5 years		
Nav return	6,81%	7,12%	32,52%		

Note: Past returns are not guarantee for future returns. Subscription and redemption fees reduce the total return on investment.

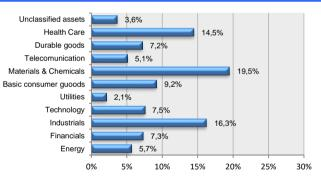
Basic chart over 36 months



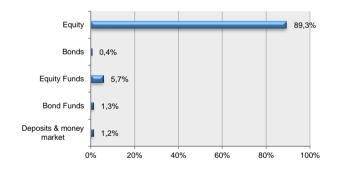
Top 10 holdings as at 29.06.2018

Issuer	Code	Share in %
CINKARNA CELJE	CICG	8,69
KRKA NOVO MESTO	KRKG	5,65
SAVA-RE D.D.	POSR	4,48
HENKEL AG AND CO KGAA	HEN3 GY	3,89
TELEKOM SLOVENIJE D.D.	TLSG	3,67
VINCI GROUPE	DG FP	3,51
ALTABA INC	AABA US	3,35
AIR LIQUIDE	AI FP	3,26
NOVARTIS AG	NOVN SW	2,43
LANXESS AG	LXS GY	2,37

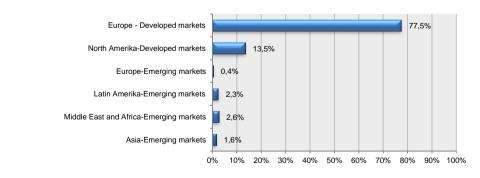
Asset allocation by sector as at 29.06.2018



Asset allocation as at 29.06.2018



Asset allocation by region - markets as at 29.06.2018



Date: 13.07.2018 PRIMORSKI SKLADI, d.o.o., KOPER Management

Information about the methodology of calculation of data published in the report is available to investors (in Slovenian language) on the website www.primorski-skladi.si