

# Monthly report - July 2021

# Key figures Fund Symbol: PSKPI Fund type: Multi-Asset Defensive - Europe Inception date: 28.10.1998 Net asset value (NAV): 3.306.525,92 EUR

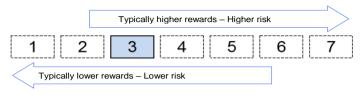
Nav return 9,57% 9,39% 11,89%

Note: Past returns are not guarantee for future returns. Subscription and redemption fees reduce

5 vears

Note: Past returns are not guarantee for future returns. Subscription and redemption fees reduce the total return on investment.

#### Risk and reward profile



The risk indicator was calculated incorporating simulated historical data and may not be a reliable indication of the future risk profile of the Fund. The risk category shown is not guaranteed and may change over time. The lowest category does not mean risk free.

The Fund is rated three due to the nature of its investments which include the risks listed below. These factors may impact the value of the Fund's investments or expose the Fund to losses.

The value of bonds and bond-related securities can be affected by credit risk or changes to interest rates. Potential or actual credit rating downgrades may increase the level of percived risk.

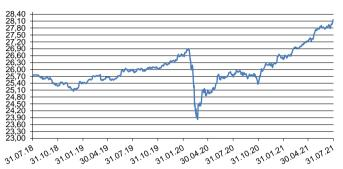
Particular risks not adequately captured by the risk indicator include:

Liquidity Risk – lower liquidity means there are insufficient buyers or sellers to allow the Fund to sell or buy investments readily.

Credit risk – the issuer of a financial asset held within the Fund may not pay income or repay capital to the Fund when due.

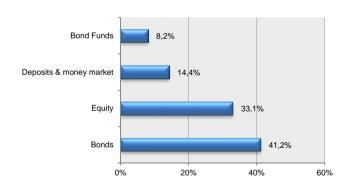
#### Basic chart over 36 months

**Return overview** 

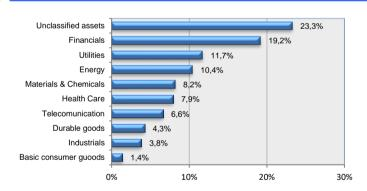


Top 10 holdings as at 30.07.2021		
Issuer	Code	Share in %
KRKA NOVO MESTO	KRKG	6,43
REPUBLIKA SLOVENIJA	RS77 - SLOREP 2 1/4	6,04
REPUBLIKA SLOVENIJA	RS84 - SLOREP 0 7/8 (	6,04
GEN-I, D.O.O.	GEN10	6,00
PETROL, D.D., LJUBLJANA	PETG	5,84
SAVA-RE D.D.	POSR	5,82
T - 2 D.O.O.	TDV03	3,84
SIJ, D.D., LJUBLJANA	SIJ7	3,11
PETROL, D.D., LJUBLJANA	PET5	3,10
NOVA LJUBLJANSKA BANKA D.D.	NLB27	3,08

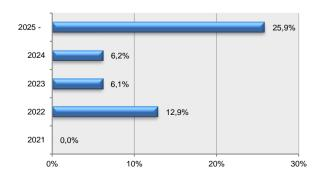
## Asset allocation as at 30.07.2021



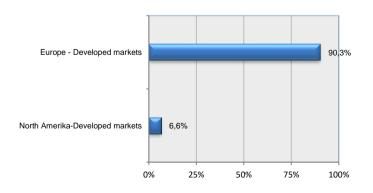
## Asset allocation by sector as at 30.07.2021



### Asset allocation by maturities as at 30.07.2021



### Geographic asset allocation as at 30.07.2021



PRIMORSKI SKLADI, d.o.o., KOPER Management