

Monthly report - March 2021

Key figures

PSKOP Fund symbol:

Multi-Asset Global Aggressive Fund type: Inception date: 19.04.2006

Net asset value (NAV): 3.059.657,68 EUR

Return overview 1 year 3 years 5 years 33,05% 46,78% Nav return 29 95%

Note: Past returns are not guarantee for future returns. Subscription and redemption fees reduce the total return on investment.

Risk and reward profile



The risk indicator was calculated incorporating simulated historical data and may not be a reliable indication of the future risk profile of the Fund. The risk category shown is not guaranteed and may change over time. The lowest category does not mean risk free.

The Fund is rated five due to the nature of its investments which include the risks listed below. These factors may impact the value of the Fund's investments or expose the Fund to losses.

The value of equities and equity-related securities can be affected by daily stock market movements. Other influential factors include political, economic news, company earnings and significant corporate events.

Particular risks not adequately captured by the risk indicator include:

Liquidity Risk - lower liquidity means there are insufficient buyers or sellers to allow the Fund to sell or buy investments readily.

Credit risk - the issuer of a financial asset held within the Fund may not pay income or repay capital to the Fund when due.

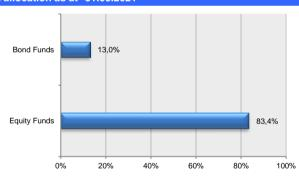
Basic chart over 36 months



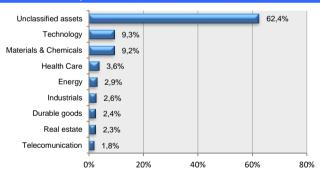
Top 10 holdings as at 31.03.2021		
Issuer	Code	Share in %
FIRST TRUST US EQUITY OPPOTUNITIES ETF	FPX US	5,31
ISHARES DAX (DE)	DAXEX GY	5,22
ISHARES S&P 500 UCITS ETF USD DIS	IUSA GY	5,19
XTRACKERS MSCI WORLD UCITS ETF	XDWD GY	5,17
LYXOR ETF MSCI INDIA	INR FP	4,80
LYXOR MSCI USA UCITS ETF D-EUR	USA FP	4,35
ISHARES EXPONENTIAL TECHNOLOGIES ETF	XT US	3,80
ISHARES TECDAX	TDXPEX GY	3,77
VANECK VECTORS AGRIBUSINESS ETF	MOO US	3,42
XTRACKERS SWITZERLAND UCITS ETF	XSMI GY	3.33

Asset allocation as at 31.03.2021

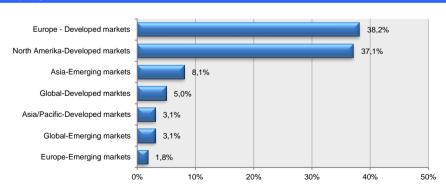
Date: 15.04.2021



Asset allocation by sector as at 31.03.2021



Asset allocation by region - markets as at 31.03.2021



PRIMORSKI SKLADI, d.o.o., KOPER Management